## **ENGINE COOLING FAN**

1994 Volvo 960

ENGINE COOLING Electric Cooling Fan

1994-96: 850, 960

## **ELECTRIC COOLING FAN**

All vehicles with are equipped with an electronic cooling fan. On 850 and 960, cooling fan is operated by a relay, either in response to engine temperature signal received by Motronic control unit or directly by pressure switches mounted in A/C high pressure line. Cooling fan relay is located in front of battery.

## TROUBLESHOOTING & TESTING

NOTE: Trouble shooting information not available for 850 and

960 models.

## **WIRING DIAGRAMS**

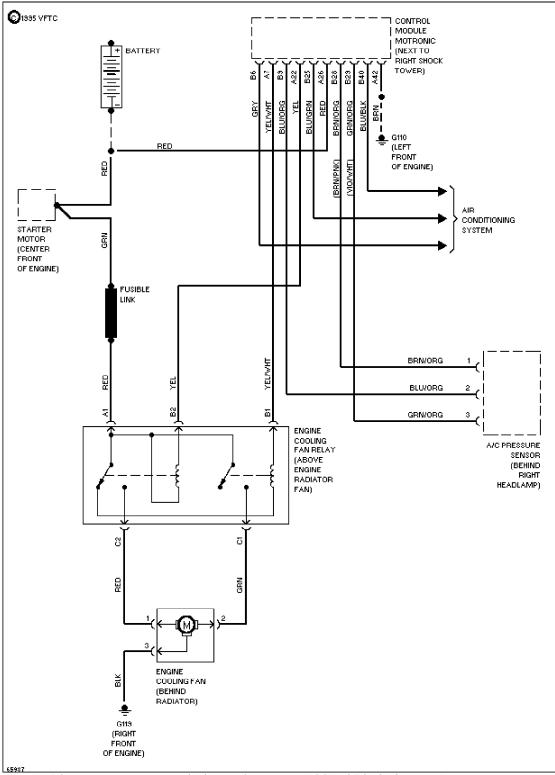


Fig. 1: Cooling Fan System Wiring Diagram (1994 850 2.3L Turbo)

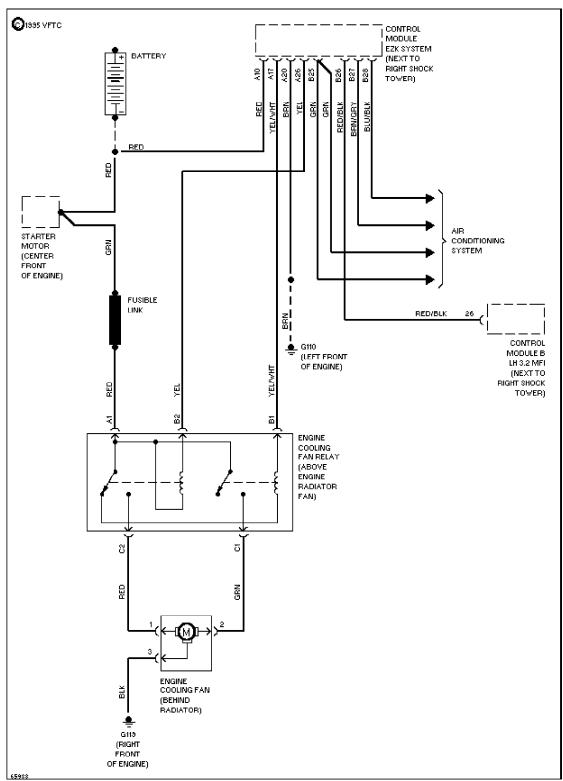


Fig. 2: Cooling Fan System Wiring Diagram (1994 850 2.4L)

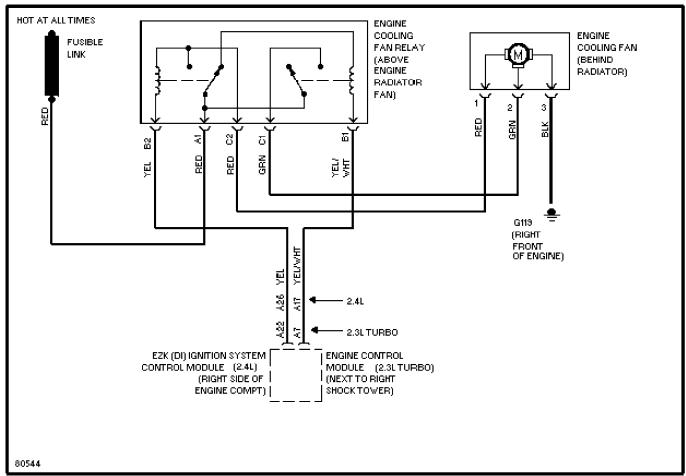


Fig. 3: Electric Cooling Fan System Wiring Diagram (1995-96 850)

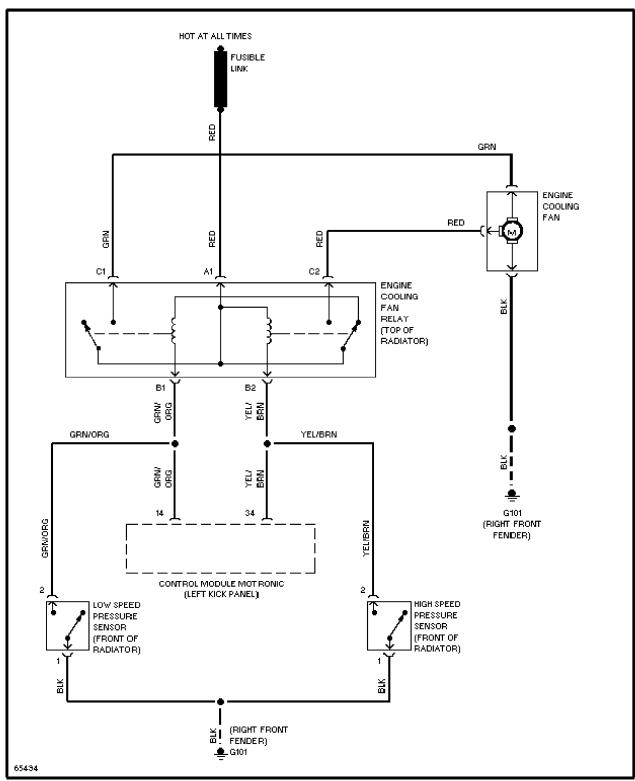


Fig. 4: Cooling Fan System Wiring Diagram (1994 960)

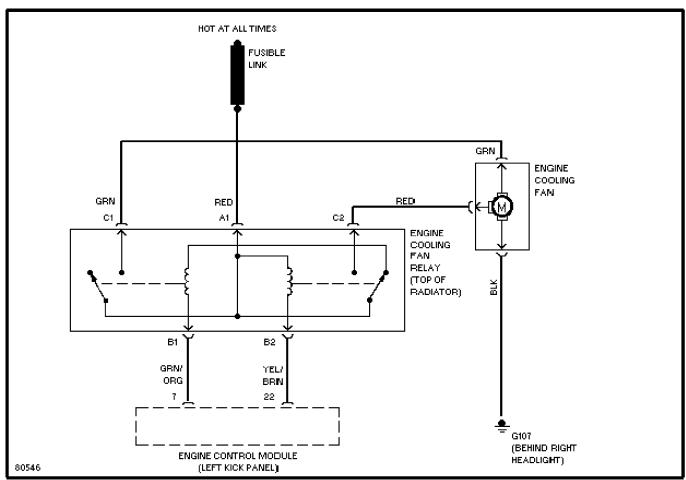


Fig. 5: Electric Cooling Fan System Wiring Diagram (1995-96 960)